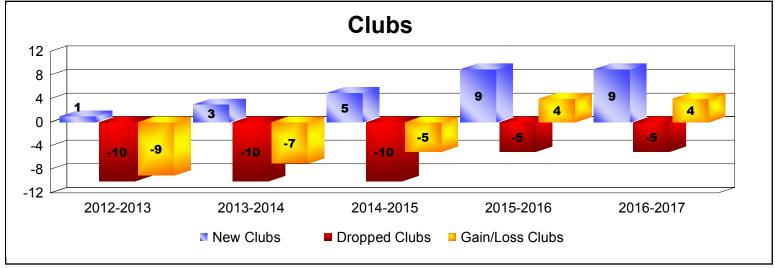
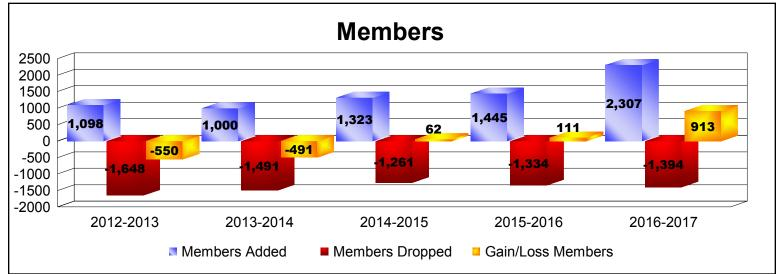
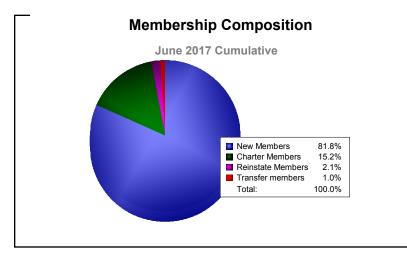
District 354 D

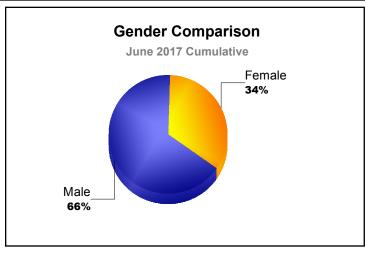
As of June 2017 Cumulative

Year	New Clubs	Dropped Clubs	Gain/ Loss Clubs	New Members	Charter Members	Reinstate Members	Transfer Members	Total Member Added	Total Members Dropped	Gain/ Loss Members
2012-2013	1	-10	-9	973	29	60	36	1098	-1648	-550
2013-2014	3	-10	-7	784	113	34	69	1000	-1491	-491
2014-2015	5	-10	-5	1072	154	50	47	1323	-1261	62
2015-2016	9	-5	4	1019	340	54	32	1445	-1334	111
2016-2017	9	-5	4	1886	350	48	23	2307	-1394	913
Average	5	-8	-3	1147	197	49	41	1435	-1426	9









MBR0065 Page 1 of 1 7/21/2017 12:50:41PM